

LUNA MCFION LIGHTING 2021

ARCHITECTURAL & DECORATIVE LIGHITNG

MARCH 2021, ISSUE 01

Magnetic Track System Version

BETTER MIND MAKES BETTE LIGHT

COMPANY

PROFILE



Luna Mcfion Lighting Factory, was established in 2005, locates in Lighting Capital of the world - Guzhen town, Zhongshan City, Guangdong Province.

2005-2010: Our mainly products are halogen electric transformer, fluorescent electric ballast, and T5 fluorescent tubes.

2010-2016: Our product lines changed into LED bulbs, T5/T8 LED tubes, down lights, spotlights, etc.

2016 till now: We have successfully transformed into a customized commercial lamps, decorative lamps, as well as intelligent control system products provider.

We are a team which provide professional lighting products and related services.

Our Mission

Understanding clients' needs, keep improving our abilities to help providing good services and products.

Our Values

- Focus on learning, understanding and being able to achieve customer's needs.
- High standards of designs, raw materials, finishing, and packing.
- Unity, keep learning, record, do rational action.
- Clean & tidy, being creative, and to pursue beauty.







DIRECTORY

WWW.LUNA-LIGHTING.CN

01 Magnetic Track System

Magnetic Track System Overview -- 01-06

M35 Recessed Track -- 07-08

M35 Ceilign Mounted Track -- 09-10

M35 Pendant Track -- 11-12

M35 L shape joints -- 13

M20 Recessed TLF1 track -- 14

M20 Recessed TLF2 track -- 15

M20 Ceiling mounted track -- 16

M20 Pendant track -- 17

M20 L shape joints -- 18-19

M20 track accessories -- 20

02 Magnetic Luminaries

M35 Magnetic luminaries -- 21-22

M35 Magnetic luminaries -- 23-24

03 Power Supply & Controls

DC48V Power Supplies-- 25-26

0/1-10V dimming control-- 27

Wireless bluetooth control-- 27

Magnetic Track System

A fun, flexible, & smart lighting system Satisfied you with elegant lighting experience.



Recessed, ceiling mounted, & hanging Linear down light, spotlight, & grill light Dimming, color changing, wireless & intelligent



A Fun, Flexible Magnetic System

The System

The modern compact rail system features a safe working voltage DC48V and is designed for indoor usage.

Magnetic fixation makes it easy to change the number and position of lamps. In terms of maintenance, you can add or reduce luminaries at will to reduce errors and changes in lighting design or display cabinet placement.

The Track

Giving M20 & M35, two sizes with three installation ways.

Rails can be cut in any length. With an L-type connector for different ends, You can feel free to design any length rail system for your space, shop. By pairing with different adapters, you can connect up to 20 meters and power can exceed 600W

The Duration


The application of high-spec strong magnets can withstand up to 15kg of luminaires, enough to provide more than 3x the load cap for each luminaire. The use of high-spec Osram led chips, high-quality 48V driver, as well as Meanwell adapter, providing long-term, stable, high-quality performance.

The Control

The basic on/off switch, 4 wire 2 groups, can be up to two switches on the same rail.

We also offer 1-10V, DALI, and wireless Bluetooth Mesh control.

You can customize your luminaire grouping, dimming, tinting, and scene settings by different control cases.





Slide within track

Fit anywhere as you want.

All lamp fixtures can be moved along with the track to any places as you wish.

No worry about design mistakes, or any changes on shelves, counters.





Length and shape

in the magnetic track system, the tracks can be cut off anywhere up to a millimeter.

In this case, the tracks are easily connected to each other and their joints are invisible.

This allows you to assemble any length of track system and any shape.


Simple Installation

The lamps themselves have no wires and are powered directly through the track.

Low voltage, DC48V, completely safe, even in touch of tracks.

They can be rotating, linear and oriented, and lamps are known for their strength.





Safe, even with touch


We are using DC48V voltage on the track. powered by external Meanwell drivers, or integrated power supplies.

All four copper wires are located in sideways of the track, so you will not see them from the bottom up.

Color Temperature change and Dimming

With Mesh wireless control, DALI or 0/1-10V, you can easily control the color and brightness of all luminaries.

*some items in M20 cannot be color temperature changing.







Mobile Applications

A quick connection between the lamp and the control system.

The app is available for iOS and Android-based smartphones.

In addition to this application, you can also use traditional wall switches, buttons, and controllers.





7 tracks and 3 installation

You can use trimless embedded tracks, or you can use normal track suspension or ceiling mounted.

— M35 Magnetic Track series







— M20 Magnetic Track series







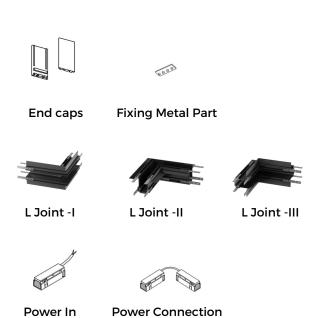



— M35 Built-in recessed track

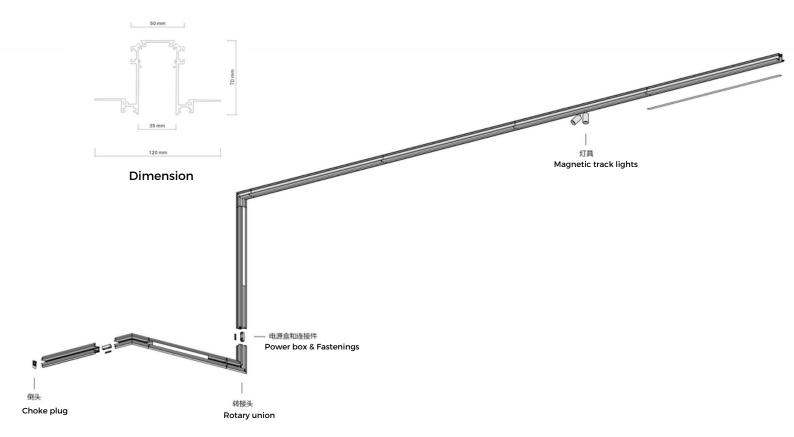
Model: LN-CMG-TFL

Available length: 0.5 / 1.0 Meter

Other customized length please contact with us.

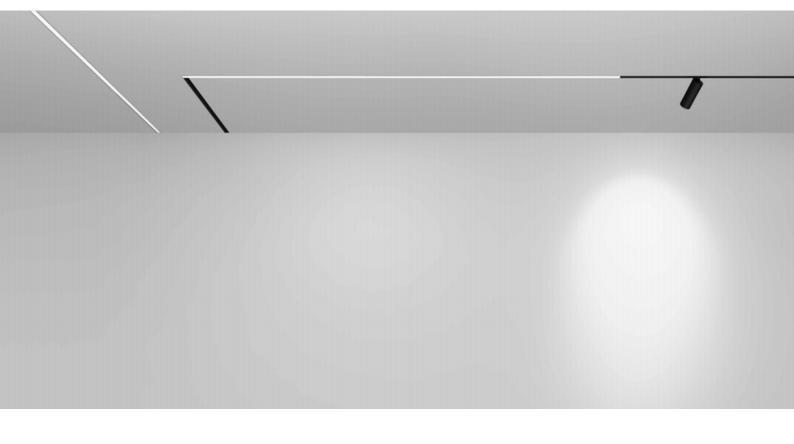






M35 Built-in recessed track installation effects



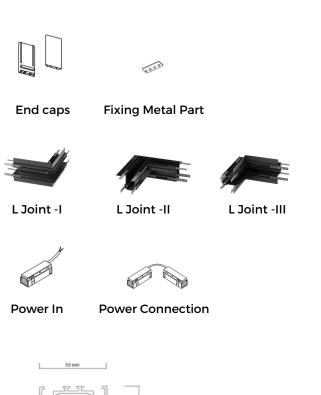


M35 Ceiling mounted track

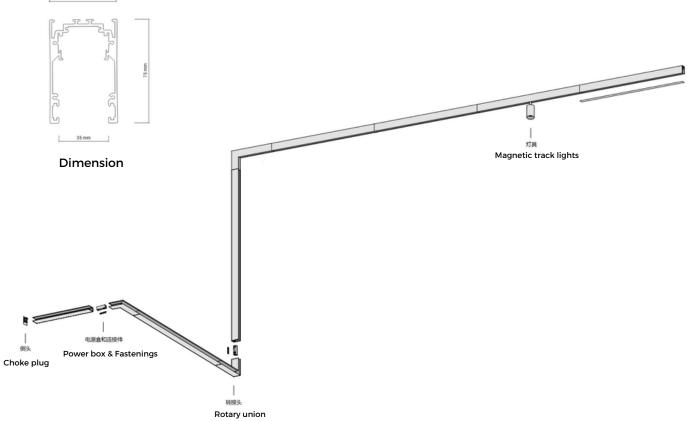
Model: LN-CMG-TC

Available length: 0.5 / 1.0 / 2.0 Meter

Other customized length please contact with us.







— M35 Ceiling Mounted track installation effects



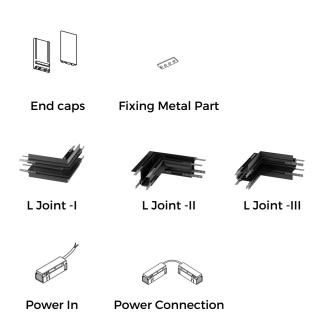


- M35 Pendant hanging track

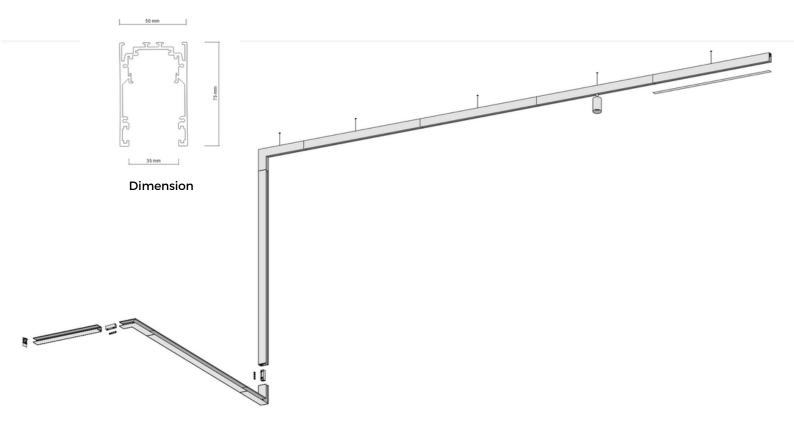
Model: LN-CMG-TP

Available length: 1.0 / 1.5 / 2.0 Meter


Other customized length please contact with us.







M35 hanging track installation effects





— M35 Recessed track L shape joints



CMG-TFL-L



CMG-TFL-OL

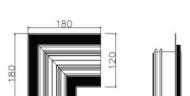
Size:

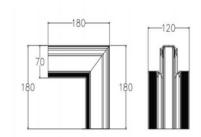


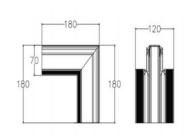
CMG-TFL-IL

Size:

Size:







M35 Ceiling mounted track L shape joints



CMG-TCP-L



CMG-TCP-OL

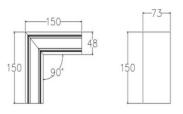
Size:



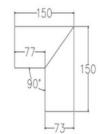
CMG-TCP-IL

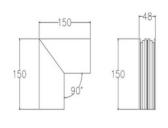
Size:

Size:

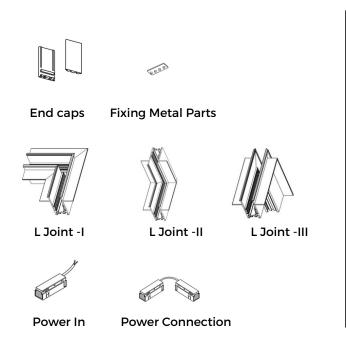


150

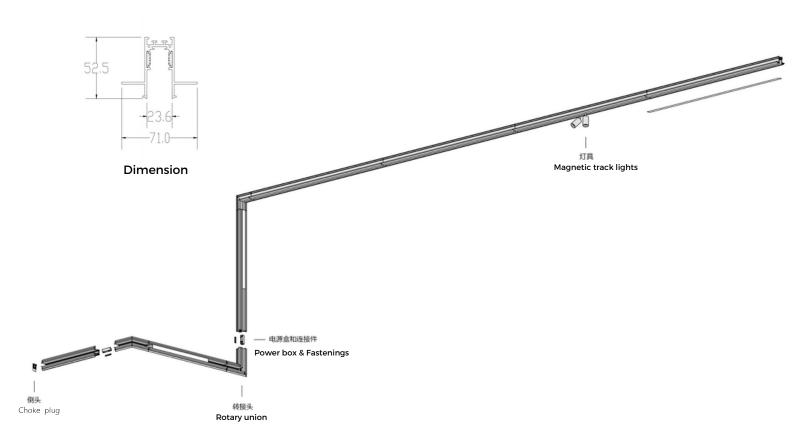




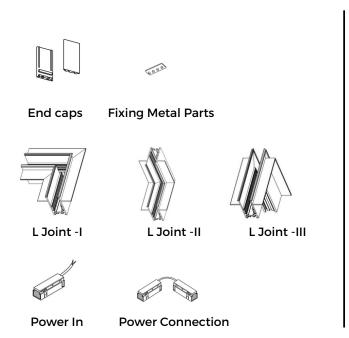
— M20-TLF1 Built-in recessed track




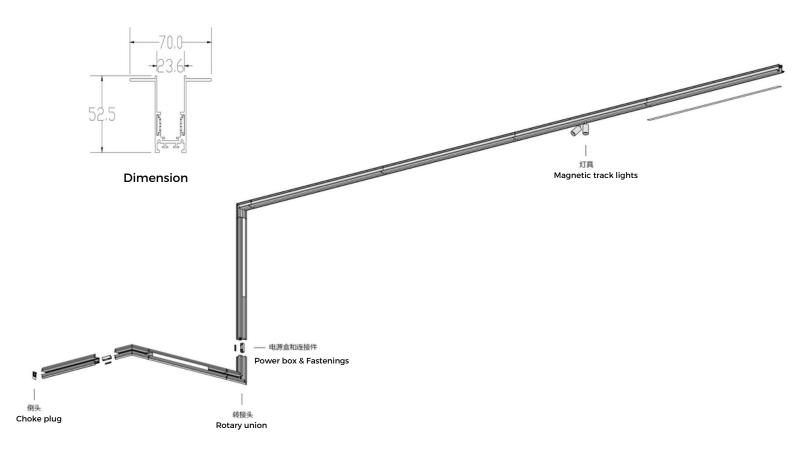




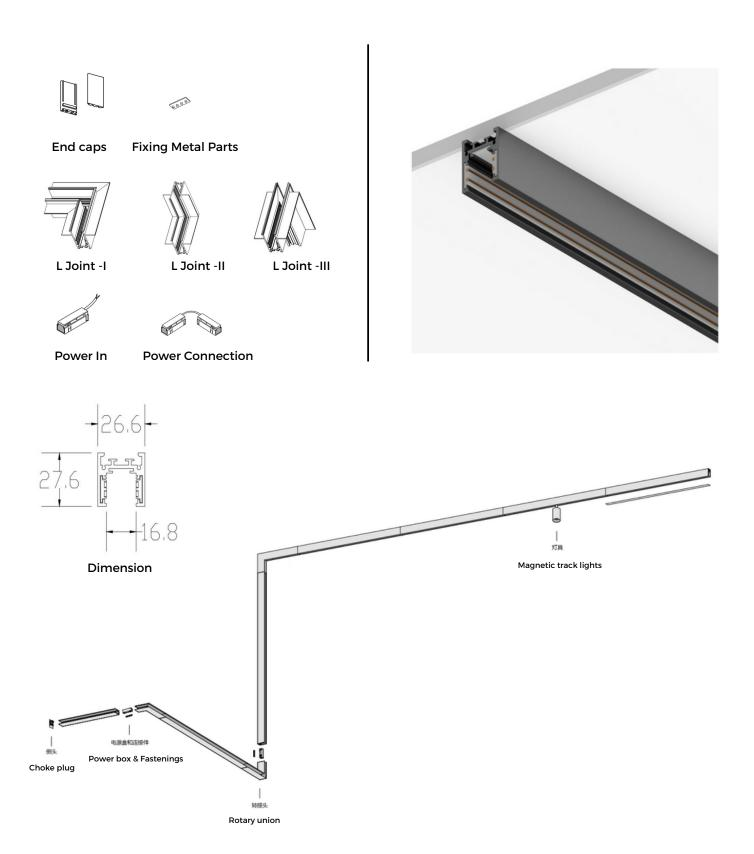
M20-TLF2 Built-in recessed track



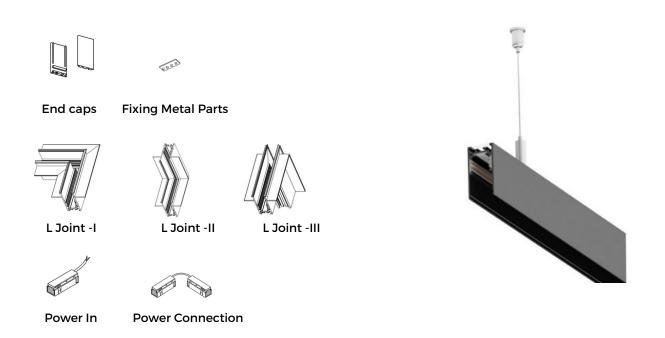


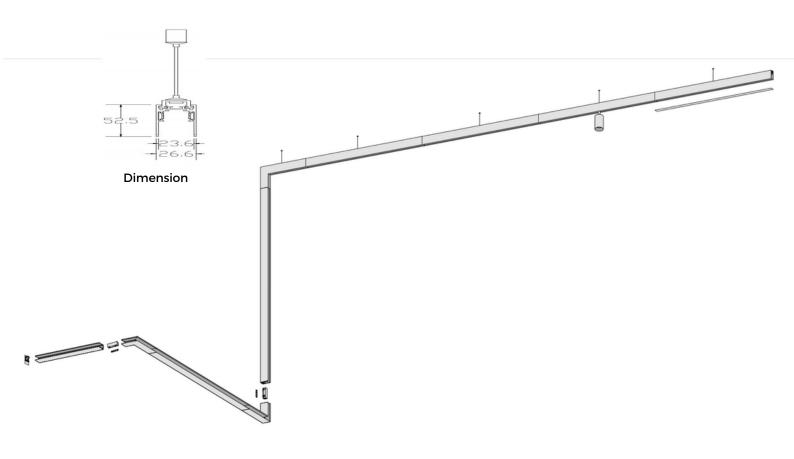


— M20-TC Ceiling mounted track



M20 -TP Pendant track





- M20-TFL1 Recessed track L shape joints



Size:

CMG2-TFL1-01

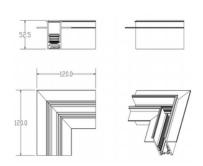


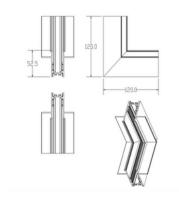
CMG2-TFL1-02

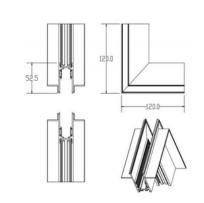
Size:

CMG2-TFL1-03

Size:







- M20-TFL2 Recessed track L shape joints



CMG2-TFL2-01

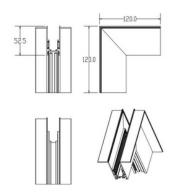
Size:





CMG2-TFL2-02

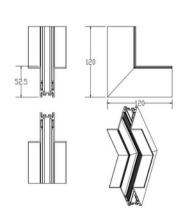
Size:





CMG2-TFL2-03

Size:



— M20-TC Ceiling mounted track L shape joints

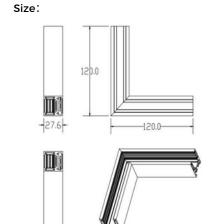


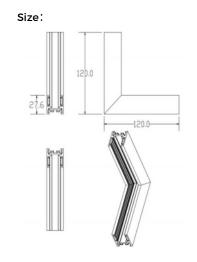
CMG2-TC-01



CMG2-TC-02







Size:

- M20 -TP Hanging track L shape joints



CMG2-TP-01



CMG2-TP-02

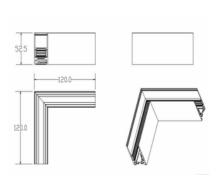
Size:



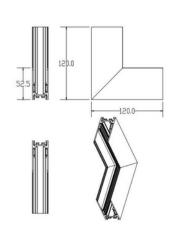
CMG2-TP-03

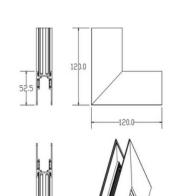
Size:

Size:

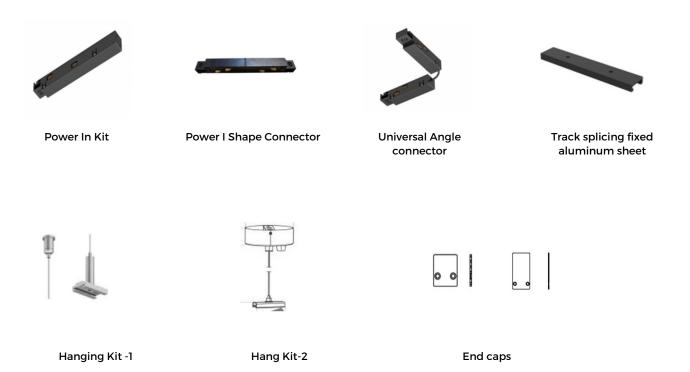








M20 Magnetic Track Accessory fittings



- M35 Magnetic Track Luminaries



CMG-TS6

Power: 6W

Luminous Flux: 420lm

Size: φ38mm, H69mm, L100mm

Beam Angle Chip

CREE

15° 24° 36° COB



CMG-TS12

Power: 12W

Luminous Flux: 900lm

Size: φ63mm, H83mm, L100mm

Beam Angle Chip

CRE

15° 24° 36° COB



CMG-TS20

Power:20W

Luminous Flux: 2050lm

Size: φ83mm, H101mm, L100mm

Beam Angle Chip

CREE

15° 24° 36° COB



CMG-SB5

Power: 10W

Luminous Flux: 750lm

Size: L138mm, W35mm, H122mm

Beam Angle Chip

CREE OSRAM

15° 24° 36° SMD



CMG-SB10

Power: 20W

Luminous Flux: 1500lm

Size: L272mm, W35mm, H125mm

Beam Angle Chip

Cree
OSRAM

SMD



CMG-S10

Power: 20W

Luminous Flux: 1500lm

Size: L270mm, W35mm, H66mm

Beam Angle Chip

CREE
OSRAM

15° 24° 36° SMD

M35 Magnetic Track Luminaries



CMG-L300

Power: 15W

Luminous Flux: 1350lm

Size: L268mm, W35mm, H66mm

Chip

SMD

OSRAM

Beam Angle



110°



CMG-L600

Power: 30W

Luminous Flux: 2700lm

Size: L533mm, W35mm, H66mm

Beam Angle



110





SMD



CMG-TS20

Power: 20W

Luminous Flux: 1800lm

Size: L268mm,W35mm, H66mm,

Beam Angle



Wall washer



OSRAM

SMD



CMG-TS6

Power: 10W

Luminous Flux: 750lm **Size:** φ60mm, H280mm

Beam Angle





60°

Chip



СОВ



CMG-TS12

Power: 30W

Luminous Flux: 2250lm

Size: L135mm, W47mm, H175mm,

Beam Angle



15°



30°

Chip

M20 Magnetic Track Luminaries



CMG2-S6

Power: 6W

Luminous Flux: 400lm

Size: L105mm, W22mm, H44mm

Beam Angle







SMD



CMG2-S12

Power: 12W

Luminous Flux: 800lm

Size: L195mm, W22mm, H44mm

Beam Angle



Chip





CMG2-S24

Power: 24W

Luminous Flux: 1600lm

Size: L385mm,W22mm, H44mm

Beam Angle



Chip

OSRAM



Power: 12W

Luminous Flux: 960lm

Size: L303mm,W22mm, H44mm

Beam Angle



120°





CMG2-L600

Power: 24W

Luminous Flux: 1920lm

Size: L603mm,W22mm, H44mm

Beam Angle



120°

Chip



SMD



CMG2-TS6

Power: 6W

Luminous Flux: 400lm Size: φ38, L69mm

Beam Angle



24°



38°

Chip CREE OSRAM

СОВ

M20 Magnetic Track Luminaries



15°

Power: 12W Luminous Flux: 800lm

Size: φ63mm, L83mm

Beam Angle

24°

Chip

CREE OSRAM

COB



CMG2-SB6

Power: 6W

Luminous Flux: 400lm

Size: L118mm,W22mm, H106mm

Beam Angle

30° COB

Chip



CMG2-SB12

Power: 12W

Luminous Flux: 800lm

Size: L230mm,W22mm, H106mm

Beam Angle

30°

OSRAM

Chip



CMG2-P2

Power: 6W

Luminous Flux: 500lm **Size:** φ100mm, L149mm

Beam Angle

25° 40° 60° 80

Chip

SMD

CMG2-P3

Power: 6W

Luminous Flux: 500lm

Size: φ120mm

Beam Angle

Chip OSRAM SMD

WEBSITE: www.luna-lighting.cn



CMG2-P1

Power: 6W

Luminous Flux: 400lm **Size:** φ46mm, L280mm

Beam Angle

24°

СОВ

Chip

CREE OSRAM

Power supply external type



Meanwell LRS-35-48

Power: 35W

Input: 85-264VAC Output: 48VDC 0.8A

Working Temp.: -30 ~ +70 °C Working Humid.: 20 ~ 90% RH

Dimension: L99mm, W82mm, H30mm



Meanwell LRS-50-48

Power: 50W

Input: 85-264VAC Output: 48VDC 1.1A

Working Temp.: -30 ~ +70 °C Working Humid.: 20 ~ 90% RH

Dimension: L99mm, W82mm, H30mm



Meanwell LRS-75-48

Power: 75W

Input: 85-264VAC Output: 48VDC 1.6A

Working Temp.: -30 ~ +70 °C Working Humid.: 20 ~ 90% RH

Dimension: L99mm, W97mm, H30mm



Meanwell LRS-100-48

Power: 100W

Input: 85-264VAC Output: 48VDC 2.3A

Working Temp.: -30 ~ +70 °C Working Humid.: 20 ~ 90% RH

Dimension: L129mm, W97mm, H30mm



Meanwell LRS-150-48

Power: 150W

Input: 85-264VAC Output: 48VDC 3.3A

Working Temp.: -30 ~ +70 °C Working Humid.: 20 ~ 90% RH

Dimension: L159mm, W97mm, H30mm

WEBSITE: www.luna-lighting.cn



Meanwell LRS-200-48

Power: 200W

Input: 85-264VAC Output: 48VDC 4.4A

Working Temp.: -30 ~ +70 °C Working Humid.: 20 ~ 90% RH

Dimension: L215mm, W115mm, H30mm



Meanwell LRS-350-48

Power: 350W

Input: 85-264VAC Output: 48VDC 7.3A

Working Temp.: -30 ~ +70 °C Working Humid.: 20 ~ 90% RH

Dimension: L215mm, W115mm, H30mm



Power supply integrated type







LN-DMM-100-48

Power: 100W Input: 100-264VAC Output: 48VDC 2.08A Magnetic Track: M20

Working Humid.: 20 ~ 90% RH

Dimension: L230mm, W22mm, H26mm

LN-DMM-150-48

Power: 150W Input: 180-264VAC Output: 48VDC 3.1A Magnetic Track: M20

Working Humid.: 20 ~ 90% RH

Dimension: L230mm, W22mm, H26mm

LN-DMM-200-48

 Power:
 200W

 Input:
 180-264VAC

 Output:
 48VDC 4.17A

 Magnetic Track:
 M20

Working Humid.: 20 ~ 90% RH

Dimension: L300mm, W22mm, H26mm





LN-DMM-100-48

 Power:
 100W

 Input:
 100-264VAC

 Output:
 48VDC 2.08A

 Magnetic Track:
 M35

Working Humid.: 20 ~ 90% RH

Dimension: L150mm, W35mm, H50mm

LN-DMM-200-48

 Power:
 200W

 Input:
 180-264VAC

 Output:
 48VDC 4.17A

 Magnetic Track:
 M35

Working Humid.: 20 ~ 90% RH

Dimension: L180mm, W35mm, H50mm

— 0/1-10V Dimming Function

By using the four-wire design of the magnetic track, we can support a magnetic track system which is 0/1-10V dimmable.

You can match our 0/1-10V dimming luminaries with any 0/1-10V dimmer or dimming system to achieve the ideal effects.

— DALI Dimming Function

By using the four-wire design of the magnetic track, we can support a magnetic track system which is DALI dimmable & controllable.

We are supporting DALI-2 version.

— Wireless Bluetooth Dimming & Scenes Function

By using the wireless bluetooth dimming & scene system, you could easily setting each luminaire into the exact brightness or color temperature at your will.

You can setting up as many using scenes as you need, such as: Party, Meeting, Living, Working, Movie, Study, Relaxing, etc.

Using smart phone APPs to setting, or controlling, or you could use traditional panels as follow.

What is more, you could using motion sensors, worked with the scenes together to provide you with a SMART & INTELLIGENT home or offices.



— Wireless Bluetooth Dimming & Color changing Function



LN-DDT-F5 Remote Panel

Power: Light evergy Powered

Type A: Dimming & color changing

Type B: Dimming only
Type C: 4 Scenes Setting

Dimension: L86mm, W86mm, H13mm



LN-DDT-SW Touching Penal

Power: AC220-240V

Type A: Dimming & color changing

Type C: 4 Scenes Setting

Dimension: L86mm, W86mm, H13mm



LN-DDT-F8 8 Bottom Penal

Power: AC100-240V

Type A: 4 Dimming & color changing

Type C: 8 Scenes Setting

Dimension: L86mm, W86mm, H13mm



For more information, please check our website link:

https://www.luna-lighting.cn

For more information, or contact with us by:

Wechat: +86-17328162503

Whatspp:+86-18928117650

email: sales@luna-lighting.cn

website: <u>www.luna-lighting.cn</u>



Follow us on:















